

## Determination of Speech level reduction according to ISO 23351:2020

# **Object:** Abstracta ZEN POD LARGE

Technical Note no.:	20230822.1
Report date:	20230822
Customer	Horda Stans
	Contact person: Anders Edin
Report author:	Lars Wester. LW decibel ab
Signature:	
	Stefan Jacob (Aug. 10, 2023 10:02 GMT+2)
Report reviewed:	Stefan Jacob. KTH
Signature:	Langh-
Measurements carried out by:	Lars Wester. LW decibel ab
Measurement results reviewed by:	Stefan Jacob. KTH
Number of pages Report	5
Number of Appendixes	4 (s.6-11)

1

#### 1. General information

The measurements have been carried in conformity with ISO23351:2020. Measurement date: 2023-08-21.

#### 2. Test environment and test specimen

The test room meets the requirements on diffusion of sound field according to ISO354:2003 6.1.3 and Annex A. Controlled December 2020. The Sound Absorption Area for the empty test room meets the requirements according to ISO354:2003 6.1.4. Controlled December 2020. Report enclosed in Appendix 1.

Test room nr	81
Room Volume	244 m <sup>3</sup>
Room surface area	$235 \text{ m}^2$

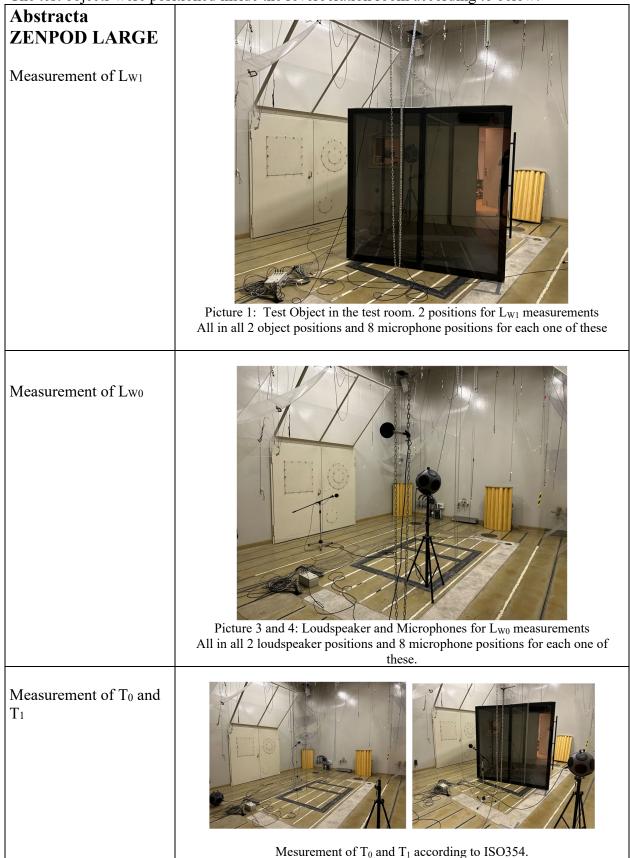
Measurement	Temperature	Relative humidity	Static pressure
To and Ao	22.0°C	64.4%	1006hPa
$T_1$ and $A_1$	21.9°C	64.5%	1006hPa
Lw00D	22.0°C	64.5%	1006hPa
Lw10D 1,55m	22.0°C	64.5%	1006hPa

Description of the test specimen:

- 1. Manufacturer Abstracta
- 2. Type ZENPOD LARGE
- 3. Parts of the test specimen: 1
- 4. External dimensions LARGE, LxBxH: 2.32x2.32x2.31

2

The test objects were positioned inside the reverberation room according to below:



*Telephone* +46 70 23 55 822

Instrumentation, call	Diation and intearing	· <b>y</b>		
	Model	Serial no.	Calibration	Next
			date	calibration
Software	Spectra Plus DT			
Dynamic signal	Data Translation	1F1FB33	System calibration	
analyser	DT9837A			
Microphone 1	MV210 Class1	45944	2022-04-27	2025-03
Microphone 2	MV210 Class1	46203	2022-04-27	2025-03
Microphone 3	MV210 Class1	50226	2022-04-27	2025-03
Microphone 4	MV210 Class1	50518	2022-04-27	2025-03
Preamplifier 1	AMS Class1	AFM2 294	2022-04-27	2025-03
Preamplifier 2	AMS Class1	AFM2 295	2022-04-27	2025-03
Preamplifier 3	AMS Class1	AFM2 296	2022-04-27	2025-03
Preamplifier 4	AMS Class1	AFM2 298	2022-04-27	2025-03
Acoustic Calibrator	Bedrock BAC1	96059	2021-09-28	2023-09
	Class1			
Power Amplifier	B&K Type 2706	1697904		
Climate sensor	Klima Series			
Omni directional	Lock line D302			
loudspeaker				

## 3. Instrumentation, calibration and linearity

#### Calibration:

- a) System calibration is performed before and after each measurement day using the acoustic calibrator.
- b) Acoustic calibrator is calibrated each 2<sup>nd</sup> year.
- c) Microphones:
- d) Each microphone is recalibrated each  $3^{rd}$  year.

#### Linearity

The linearity for DT8737A is performed 2023-02-14 by Stefan Jacob KTH. The result is presented in Appendix 2.

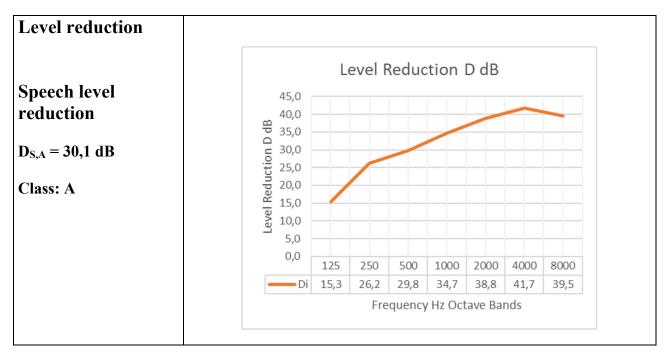
### 4. Acoustical data

Reverberation times T0 and T1 were measured using 4 different microphones and one omni directional loudspeaker in 3 different positions according to drawing 1.

Object positions, loudspeaker positions, microphone positions and number of microphone positions:

 $L_{\rm W0}$  and measurements 2 loudspeaker positions and 8 microphone positions for each one of these

 $L_{\rm W1}\,2$  object positions with the loudspeaker inside and 8 microphone positions for each one of these



## **Measurement Results**

### Measurement uncertainty

To estimate the uncertainties in the measured sound absorption area, repeated measurements for empty room and with an absorber reference has been carried out together with Stefan Jacob at KTH.

The widths of the 95% confidence intervals are presented in Appendix 3.

The results are only valid for tested specimen configuration. Change in size, geometry or materials can lead to significant changes in reported results.

#### Diffusivity of the Test room according to ISO 354:2003 Annex A

Report – Diffusivity of MWL room 81 Date: 20201203 Author: Stefan Jacob

#### Aim

The aim was the measure diffusivity of the reverberation chamber located at MWL, KTH (room 81) using the method described in ISO 354:2003 Annex A.

#### Materials

B&K microphone type 4942-A-24; SN 2360828,2360829,2360830,2360845 Data Translation DT8837; SN 0004F301A59F B&K noise generator type 1405; SN 601337 B&K power amplifier type 2706; SN 1697904 Look Line D302; SN AM 14051 Driesen & Kern DKP2021-STD-0-24-1-1-0-SDT; SN K-10342 Parafon Buller White; Product Code 295778 Room 81 at MWL; KTH; L:7.82 x B:6.00 x H:5.20 = 244 m<sup>3</sup>

#### Setup

Sample was put on the floor in the configuration of 2.5x3 plates yielding a total continuous surface of 2.975x3.57m ( $10.62m^2$ ), which was tightly enclosed by wooden beams of the same height as the sample. The position of the sample, speaker and microphones was in accordance with ISO 354:2003, with the only notable difference that the max height of the microphone position with respect to the rooms floor was 2.5m. Bandwidth-limited white noise (f<20kHz) was generated and amplified to yield a noise level in the reverberation chamber, which was at least 20dB above the background.

#### Procedure

Measurements were taken on two different days, with slightly improved methodology on the second measurement occasion. According to ISO 354:2003, all removeable diffusors were taken away for the first campaign. Three measurements were taken before mounting 4 diffusor plates back into the reverberation chamber. Each measurement consisted of four random microphone positions and orientations, acquired simultaneously and lasted 10 seconds. Data was acquired at 52KS/s per channel and stored as waveform for further analysis. Noise generation was turned on before data acquisition, to obtain a steady sound field, during data acquisition noise generation was stopped (button at B&K 1405). Speaker, microphone position and orientation were changed after each measurement in accordance with ISO 354:2003. The above outlined procedure was repeated by mounting more and more diffusor plates back into the room (Set 1 to 5 in Figure 1). During the

measurements ambient air temperature, pressure and humidity was continuously monitored. On a second day more diffusers were introduced (Set 6 to 9 in Figure 1). To increase low frequency resolution (<1kHz) every measurement was repeated 10 times and averaged before decay characteristics were computed. To facilitate automatic data analysis the B&K 1405 was replaced by software generated white noise from DT8837. The rest of the procedure was identical to the first measurement campaign.

#### Analysis

Analysis was done in Matlab and included the following steps. Data was filtered into active bands from 500Hz – 5KHz, each band was background corrected and decay times were estimated according to ISO 354:2003. Statistical difference of the decay times between Set 9 and 8 was tested by Wilcoxon rank sum test.

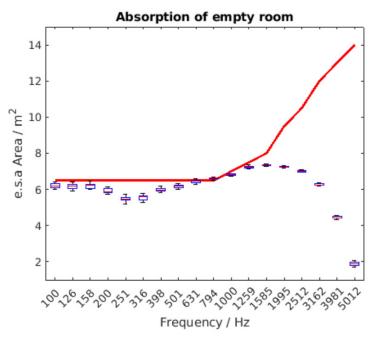
#### Results

One set of three measurements were done for 0,4,8,12 and 17 diffusor plates mounted in the room on measurement occasion one. During the second campaign 4 fractal diffusors were placed in the room plus additional plates. All data is represented as equivalent sound absorption area (e.s.a Area /  $m^2$ )

Set	1	2	3	4	5	6	7	8	9
T/C	20.48	20.64	20.70	20.77	20.83	20.22	20.26	20.24	20.34
relH / %	55.63	53.14	52.76	52.80	52.81	45-50	45-50	45-50	45-50
P/Pa	100509	100499	100490	100486	100489	100440	100410	100386	100395
P / Pa  100509  100499  100490  100486  100489  100440  100410  100386  100395    Table 1 Environmental Parameters during the measurements									

Table 1 Environmental Parameters during the measurement

### Absorption of empty room



*Figure 2* Equivalent sound absorption area (e.s.a Area) in third octave band of the empty room in Set 9 configuration (boxplot) and the ISO 354 limit (red line). The plot shows that the absorption of the empty room is below the limit given in ISO 354.

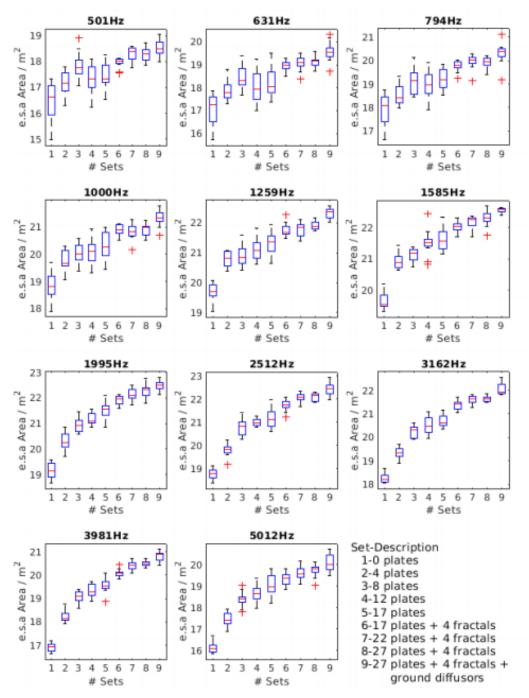


Figure 1 Equivalent sound absorption area (e.s.a Area) in third octave band and number of diffusors. E.s.a Area increases as expected for all octave bands with increasing number of diffusors. Subpanels show boxplot for the indicated third octave band. Red bar denotes the median value of the 12 microphone positions, blue box the interquartile range, whiskers the 95% data spread and red crosses the outliers.

#### Linearity

## Measurement Report

20230214

Stefan Jacob; sjacob@kth.se; 0721486242

MWL

#### Abstract

Verify the amplitude linearity of ADC of an ac signal.

#### Materials

DUT : DT9837A; S/N 1F1FB33 Stanford Research Systems DS360; S/N 33005 Caltek Instruments CM3604; S/N H20116407 Laptop with MATLAB 2019

#### Method

Using a stabilized function generator and voltage dividers it is possible to check the linearity of the DUT ADCs over the entire amplitude range. For 0dB, 20dB and 40dB attenuation of the 20Vpp 983Hz sine signal the generators amplitude was decreased accordingly. The output of the generator was connected to a 99.7k  $\Omega$  resistor and then to the ADC. For 60 to 160dB attenuation the generator was kept at the 0.2Vpp amplitude and second resistor (9800 $\Omega$ , 813 $\Omega$ , 98.1 $\Omega$ , 10.5 $\Omega$ , 1.4 $\Omega$  and 0.05 $\Omega$ ) was put into series after the first one. Voltage drop over the second resistor was sampled by the ADC. The LARGEest voltage drop with the 0.05 $\Omega$  resisor could not be resolved and was hidden in the noise floor. Fitting of the data revealed the following Gain, Confidence intervals (95%) and largest residuals.

	Gain (dB / 20dB)	Conf. Int 95%	Conf. Int. 95%	Max Residual (dB)
Ch 1	19.9879	19.7907	20.1850	0.8143
Ch 2	20.0061	19.7907	20.1850	0.9441
Ch 3	20.0030	19.7907	20.1850	0.8832
Ch 4	19.9821	19.7907	20.1850	0.7617

#### Results

Amplitude linearity is comparable for all 4 ADCs in the DUT and is very close to 20dB / 20dB (unity gain) for the ac signal tested. The largest residual from the linear fit is LARGEer than 1dB for all 4 channels.

#### **Measurement uncertainty**

Analysis Report

20230214

Stefan Jacob; sjacob@kth.se; 0721486242

MWL

#### Abstract

To analyze the uncertainty of the equivalent absorption area obtained by reverberation decay.

#### Method

Compute equivalent absorption area based on ISO 354:2003 based on 12 microphone positions and 3 source positions and compensated for environmental parameters. These measurements are repeated on the same day or different day on the 95% confidence interval is computed. Unfortunately, only 4 dataset for the empty reverberation room and 3 data sets for the sample are currently available, which is not enough for a statistically secure conclusion. Hence, only preliminary data is shown.

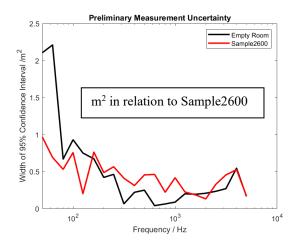
#### Material

Data obtained from LW decibel AB (Lars Wester), see his reports for measurement details.

Laptop with Matlab2019

#### Results

The width of the 95% confidence intervals is shown below for the empty room and for the sample (sample in room – sample). It can be seen that for low frequencies the confidence interval is quite large as the sound pressure produced by the speaker is very low. From 100Hz upwards the width is below  $1m^2$ . The author does expect that the width of the confidence interval decreases as more measurements are taken.



*Telephone* +46 70 23 55 822 *Internet* www.lwdb.se

#### Measurement procedure ISO 354:2003

- 1. Calibration of microphones.
- Positioning of microphones (4 positions, minimum distance from any boundary surface d min>1m) and sound source i.e., the omnidirectional loudspeaker (3 different positions, >3m apart) in the test room.
- Connecting of microphones: Microphone1, DT3897A Channel 0, Test room connection 11A17 Microphone2, DT3897A Channel 1, Test room connection 11A18 Microphone3, DT3897A Channel 2, Test room connection 11A19 Microphone4, DT3897A Channel 3, Test room connection 11A20
- 4. Connecting of sound source.
- Configuration of Spectra Plus and adjustment of power amplifier gain and attenuation. (90°/30)
- 6. Documentation of background Sound pressure levels per third octave band in empty test room.
- 7. Documentation of Sound pressure levels per third octave band with broad band noise from the omnidirectional loudspeaker. Ref. ISO 354:2003 7.2.1
- 8. Documentation of temperature, relative humidity, and air pressure during measurements of T1.
- Measurements of mean reverberation times T1, at each frequency 100Hz to 5kHz. T1 for each source position and microphone combination is measured 3 times. In total 36 measurements. (3 source positions x 4 microphone positions x 3 measurements per combination). Averaging according to ISO 354:2003 7.2.2.
- 10. Mounting of the test object into the test room.
  - a. For plane absorbers:
    - $10m^2 < A_{object} < 12m^2$
    - Mounting type according to ISO 354:2003 Annex B
    - Not parallel to the nearest edge of the room
    - Not closer than 1m from any edge of the boundary of the room
  - b. For screens, furniture and single objects intended for interior use, see ISO 20189:2018
- 11. Documentation of temperature, relative humidity, and air pressure during measurements of T2.
- Measurements of mean reverberation times T2, at each frequency 100Hz to 5kHz. T2 for each source position and microphone combination is measured 3 times. In total 36 measurements. (3 source positions x 4 microphone positions x 3 measurements per combination). Averaging according to ISO 354:2003 7.2.2.
- 13. Calibration of microphones.

# ZEN POD LARGE ISO23351 20230822

Final Audit Report

2023-08-30

Created:	2023-08-30
By:	Lars Wester (lars.wester@hordastans.se)
Status:	Signed
Transaction ID:	CBJCHBCAABAA8iwp8-Fzvromlze68-IQcuVg-dBEntAJ

## "ZEN POD LARGE ISO23351 20230822" History

- Document created by Lars Wester (lars.wester@hordastans.se) 2023-08-30 - 5:54:08 AM GMT- IP address: 90.144.217.193
- Document emailed to sjacob@kth.se for signature 2023-08-30 - 5:54:32 AM GMT
- Email viewed by sjacob@kth.se 2023-08-30 - 8:01:31 AM GMT- IP address: 130.237.39.123
- Signer sjacob@kth.se entered name at signing as Stefan Jacob 2023-08-30 - 8:02:06 AM GMT- IP address: 130.237.39.123
- Document e-signed by Stefan Jacob (sjacob@kth.se) Signature Date: 2023-08-30 - 8:02:08 AM GMT - Time Source: server- IP address: 130.237.39.123
- Agreement completed. 2023-08-30 - 8:02:08 AM GMT